
FURUNO



Optimize your fishing Multi-direction detection

- Frequency: 38 kHz; Output power: 4 kW
- Multi-beam system presents images received from up to five beams simultaneously
- Electronic beam stabilizer eliminates the loss of important targets due to ship's motion in rough seas (within up to 20 degrees)
- 7-degree sharp beamwidth gives a detailed echo image that is produced by high frequency beams
- Automatic range shift for continuous bottom aquisition and tracking

gned The control unit
mploys consists only of a trackball,
tt thumbwheel and several soft
on. keys. Designed for use in
commercial fishing FURUNO LCD
MU-190HD (19", SXGA), MU-150HD (15", XGA)
d in or a PC monitor can be utilized as a display unit.
Furthermore, any two monitors can work in a dual display setup.

assessment display.

The transducer employs highly sensitive transducer elements to achieve efficient energy conversion, which ensures long range detection with minimal output. This 38 kHz transducer features a narrow beamwidth (7°), which enables the detection of the shapes of fish, fish schools and fish distribution in minute detail.

With a built-in motion sensor, the beam stabilizer can be facilitated to eliminate the loss of important targets due to the ship's motion in rough seas. All beams are maintained at required tilt by compensating for ship's pitch and roll. FURUNO GPS satellite compass SC-50/110 detect ship's heave as well as pitch and roll. The satellite compass improves the echo presentation by compensating for echo ruffling caused by ship's heave. This gives an unwavering presentation of the echo images even in rough seas, and enhances the accuracy of the measurement for the fish size

The FCV-30 is a high-performance echo sounder designed for variety of fishing applications. This echo sounder employs two new innovate techniques. One is "Multi-Beam" that facilitates multi directional and long-range fish detection. The other is "Split-Beam" which is commonly used in fish resource surveys. FURUNO's leading-edge signal processing technology makes the FCV-30 unparalleled in this class of sounder.

The FCV-30 provides a wide variety of presentation modes in high resolution SXGA or commonly used XGA resolution: Multi-Beam, Split-Beam, Zoom, and A-scope. Multi-Beam mode allows transmission in up to five directions simultaneously to show the location and distribution of a fish school around the vessel. The direction and tilt of each beam can be determined by the setting. This also helps understand the bottom composition, undulation and slope, allowing the operator to make an accurate judgment of best speed and course to trawl.

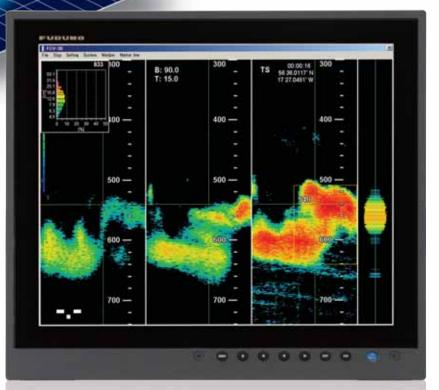
In the Split-beam mode, the FCV-30 has the unique functions called "Fish size assessment" and "Fish distribution".

The former indicates the length of the target fish in the fish school by histogram. The later displays where the target fish is in the detected area and plots the detected fish's position.

The FCV-30 is of BlackBox configuration, consisting of a control, processor, transceiver units and a transducer.

operation with and Split-beam technology

- ▶ Heaving compensation* provides unwavering echo images
 - * The GPS satellite compass SC-50 or SC-110 works as a heaving sensor
- Fish size assessment display indicates the length of selected fish in the targeted fish school
- BlackBox system works with conventional SXGA/XGA PC monitors
- Straightforward operation by use of a trackball control unit



19" Color SXGA LCD MU-190HD (option)



Transducer



SPECIFICATIONS OF FCV-30

DISPLAY

FURUNO 19" LCD MU-190HD, Display Unit 15" LCD MU-150HD or commercial monitor (Locally arranged)

Resolution 1024x768 (XGA), 1280x1024 (SXGA)

Display Range 10-5000 m Range: Shift: 0-5000 m

Zoom Range: 2-200 m Display Mode Split-beam, 3-beam, Split-beam + 2-beam, User1,

User2. User3

Display Window

Status, Temperature graph, Bottom discrimination graph, Fish size histogram, Target position graph, Bottom lock zoom.

Bottom zoom, Marker zoom

Freeze, 1/8, 1/4, 1/2, 1/1, 2/1, 3/1, 4/1, 8/1 Advance Speed Bottom, Fish, Bottom fish, Temperature

Selectable among 1/6, 1/8 or 1/10 of screen width. A-scope Display Each transmission displayed on A-scope

Record Raw data

Auto range, Auto shift Others

TRANSCEIVER

Output Power 4 kW

Max. 600 pulse/min TX Rate

Frequency 38 kHz Beam Control Range

0-360° Direction: Tilt

Stabilization

Pitch/Roll: ±20° max ±100 m max. *Requires SC-50/110

INTERFACE

NMEA, CIF, USB (2.0), LAN (10/100base-T)

Input

NMEA (IEC61162-1, NMEA0183 Ver. 1.5/2.0/3.0):

att, BWC, GGA, GLC, GLL, GNS, GTD, HVE,

MTW, RMA, RMB, RMC, VHW, VTG, ZDA

Water temperature. Net depth Output (IEC61162-1, NMEA0183 Ver. 1.5/2.0/3.0)

SDDBS, SDDBT, SDDPT, SDTLL, YCMTW,

SDvrm. SDbtm

POWER SUPPLY

100-240 VAC, 3A-2A Processor Unit

100-120/200-240 VAC, 5A-3A Transceiver Unit

Temperature

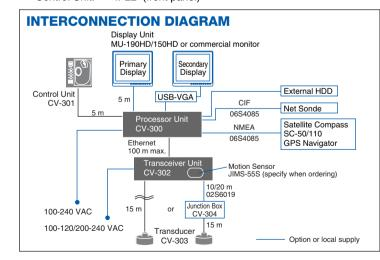
Processor Unit: 0°C to +40°C (32°F to +104°F) -5°C to +35°C (23°F to +95°F) Transducer:

Transceiver Unit

• with Motion Sensor: -55°C to +45°C (5°F to +113°F)
• without Motion Sensor: -15°C to +55°C (°F to +131°F)
Control Unit: -15°C to +55°C (5°F to +131°F)

Waterproofing

IP22 (front panel)



Standard

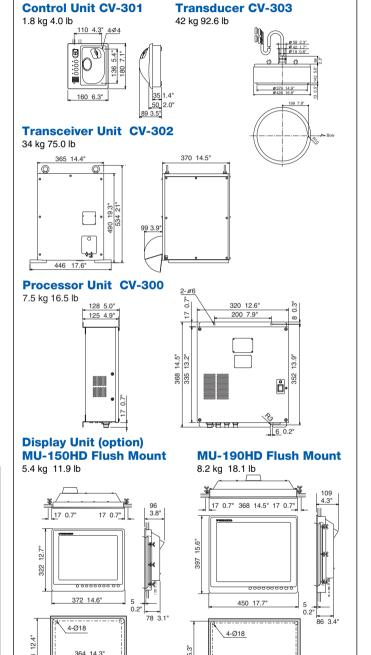
Control Unit CV-301 1 unit 2. Processor Unit CV-300 1 unit 3. Transceiver Unit CV-302 (Specify when ordering) Built-in Motion Sensor JIMS-55S Without Motion Sensor

4. Transducer CV-303 with 15 m cable 1 unit 5. Thru-hull Pipe TFB-1600 1 pc. 6. Installation Materials and Standard Spare Parts 1 set

Option

1. Junction Box CV-304

2. Transducer Tank T-625



All brand and product names are registered trademarks, trademarks or service marks of their respective holders.

SPECIFICATIONS SUBJECT TO CHANGE WITHOUT NOTICE

FURUNO ELECTRIC CO., LTD. FURUNO ESPAÑA S.A. **FURUNO Ü.S.A., INC.**

FURUNO (UK) LIMITED

FURUNO FRANCE S.A.S.

FURUNO DANMARK AS

FURUNO NORGE A/S

FURUNO SVERIGE AB FURUNO FINLAND OY

ww.furuno.fi FURUNO POLSKA Sp. Z o.o.

FURUNO DEUTSCHLAND GmbH

FURUNO EURUS LLC FURUNO HELLAS LTD.



1007PDF Printed in Japan

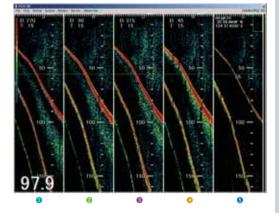
442 17.4"

Multi-Beam

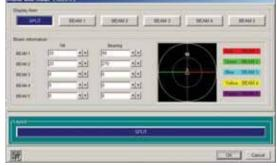
The FCV-30 detects fish schools in any five directions at the same time so that the location relative to the vessel and distribution of the targeted fish school can be recognized. The operator can set five beams at any direction

within 20 degrees by menu settings.

Five-beam presentation

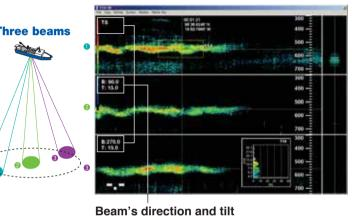


Beam setting window



Direction and tilt of each echo beam can easily be set in this window.

Three-beam presentation

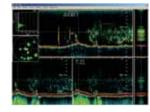


Flexible display setting

The FCV-30 features multi-beam presentation that displays echo images of up to five beams on one display. Arrangement of the display can be done from a menu window with just a few clicks of a button.

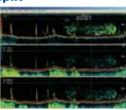
Multi split





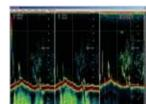
Horizontal split





Vertical split





Why stabilizer is required!

Pitching and rolling produces adverse effect not only on the sounding image, but also on measurement of fish size. With FURUNO's exclusive Stabilizer Technology, the FCV-30 can stabilize both Tx and Rx beams independently so that unmatched accuracy is assured.

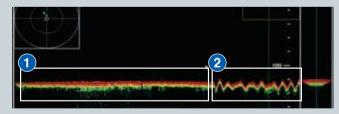
Stabilizer OFF

A beam affected by pitching and rolling fails to detect the target fish.

Stabilizer ON

Stabilizer keeps the beam on the designated target.

Furuno's exclusive Heaving Compensation with SC-50/110



1 Heaving compensation ON

Even in rough sea conditions, the FCV-30 compensates for heaving, presenting a display without undulations.

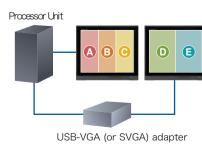
2 Heaving compensation **OFF**

The bottom and fish echoes are wavering due to heaving of the vessel even though the bottom is flat.

Increase the viewable sizes utilizing dual monitors

Dual monitors can be used by connecting a monitor to the USB port on the processor unit with an optional USB-VGA (or SVGA) adapter. Extending the screen sizes across dual monitors allows for viewing more information together at the same time.

The whole screen spreads out between two monitors



An Innovative Pr with Split-bea

Display window

There are nine display windows, which can be located anywhere on the screen. The background of these windows can be transparent or opaque allowing background images to be viewed.

- Status
- ▶ Temperature graph
- Bottom hardness chart (Bottom discrimination graph)
- Fish size assessment (Fish histogram)
- Fish distribution (Target position graph)
- ▶ Bottom lock
- ▶ Bottom zoom
- ► Marker zoom

	OFF	1/1	00:10	275.0"	-32.77m	
	Gain	SNR	Temperature	Speed	Roll	Pitch
	5.0	0 m	15.3 °C	17.8 kt	1.6°	2.1
	40.6 _m		34 21.5912' N		32.7m/265.1°	
			136 08.4732' E		13234.5 / 32234.7	

The bottom characteristic

FCV-30 can plot bottom hardness with a line

graph by analyzing the strength of returning

fishing spot by finding bottom hardness. This chart indicates hardness on a scale of one to ten.

echoes. This is useful for searching for a good

Status display

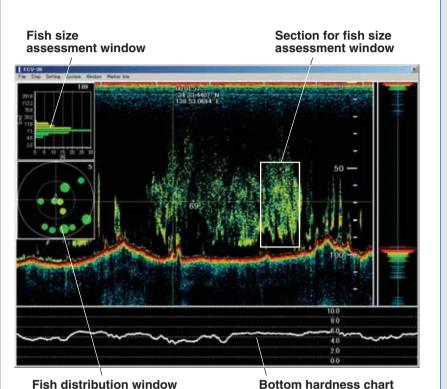
ecision Sounder m Technology

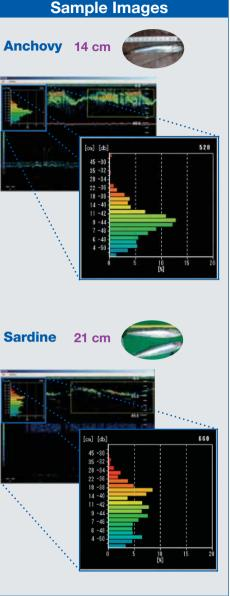
Split-Beam

Split-beam is an epoch-making technology for analyzing the size and distribution of a targeted fish school. Split-beam allows you to analyze a fish school before targeting it for to be catch.

- How long is the target fish in the targeted fish school
- How the fish school moves

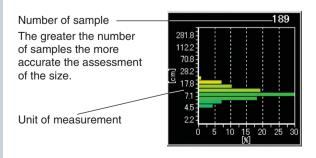
By analyzing the size, volume and movement of a targeted fish school, operators can easily decide what to catch and what not to catch. It is indispensable for deciding when to go for a catch and eliminates fish schools which are smaller than desired. Also, it greatly contributes to fishery resource management or fish resources survey.





Fish size assessment

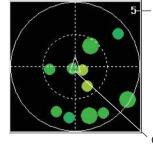
The fish size assessment feature shows fish size within a user-selected measuring area. The bar graph shows size and proportion of fish in the measuring area selected. The vertical axis shows fish length and the horizontal axis shows distribution.



Fish size assessment window

Fish distribution

The fish distribution display shows the targeted fish's position and movement. They are shown on the circle, whose scale is adjustable between ± 2 to 5 degrees under the vessel.



Radius scale

Latest three samples are shown. Color of circle indicates strength of individual fish echo.

- (Large circle): latest data
- (Small circle): 2nd latest data
- (Medium circle): 3rd latest data

Own ship

Fish distribution window